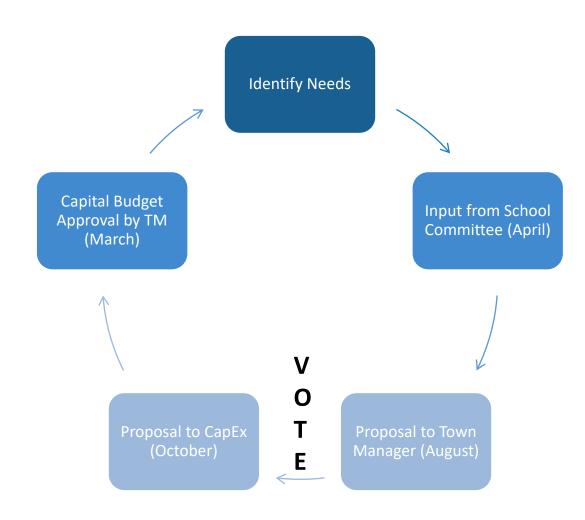
## FY23-FY28 Capital Plan Facilities Department – Schools School Department

School Committee Presentation October 26, 2021

#### CIP PLANNING PROCESS











# Capital Budget

Overview





#### FY23-FY28 CAPITAL BUDGET: FACILITIES DEPARTMENT













### Questions to be Answered:

- 1. Project Description/Details (Basic project information/cost/picture)
- 2. Does it align with a Select Board goal?
- 3. Is it energy efficient/green/part of Net Zero?
- 4. Goal of the project? (Why is it important? What is the benefit? Is it maintenance, investment, health, public safety critical, etc.))
- 5. Project Procurement Details (Does it require public hearings/process, bid, design, etc.)
- 6. Project Timeline (Estimated Start Date/Estimated Duration/Estimated Completion.)

### FY23 Facilities Projects (Schools) - Summary

| Project Description                               | Cost      | Project Category                        |
|---|-----------|---|
| All Schools- Equipment Replacement                | \$29,292  | Capital Maintenance - Safety            |
| All Schools- Flooring Replacement                 | \$58,358  | Capital Preventive Maintenance - Annual |
| All Schools- Interior Painting                    | \$58,358  | Capital Preventive Maintenance - Annual |
| All Schools- Program Space Modifications          | \$45,152  | Capital Improvement - Annual            |
| BHS & John Glenn Middle School- Exterior Painting | \$143,916 | Capital Maintenance                     |
| Lane School- Elevator Controls Panel Replacement  | \$59,946  | Capital Maintenance - Safety            |
| Lane School – Cooling Equipment                   | \$175,000 | Capital Improvement - Health & Safety   |
| Sabourin Field – Public Bathrooms                 | \$120,488 | Capital Improvement                     |

### All Schools- Equipment Replacement

- Annual assessment and evaluation of all floor scrubbers and one-man lifts
- Replaced with the most energy and water efficient model available
- Current average useful life is 15-20 years





### All Schools- Flooring Replacement











Pictured above: New carpeting at JGMS and new flooring at Davis

### All Schools - Interior Painting





Before After


This summer (2021), approximately 30 classrooms and several hallways were painted.

### All Schools- Program Space Modifications









Pictures above: JGMS & Davis Space Modifications

#### Bedford High School and John Glenn Middle School-Exterior Painting

- The exterior painting is peeling off around the perimeter of the schools
- Preventive measure before the wood rots out
- Will bid out this work due to scaffolding/lift use





### Lane School – Elevator Controls Panel Replacement

- Replacement of the elevator controller due to the last annual inspection in 2021
- This controller was installed in 1995






### Lane School – Cooling Equipment

 To procure split-units with cooling feature only to provide classroom cooling during high temperature days to mitigate room temperatures from reaching 90+ degrees

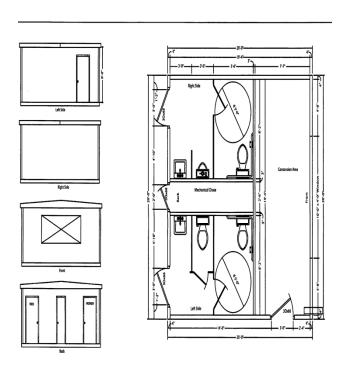




#### Sabourin Field – Public Bathrooms

- To build public bathrooms adjacent to the snack shack
- This project will be tied into the Town's water and sewer system





### FY23 Facilities Projects – Execution Timeline

| Project Description  | Select Board<br>Goal | Energy Efficiency<br>Green<br>Net Zero | Procurement                                    | Timeline  |
|--|----------------------|--|--|---|
| All Schools- Floor Scrubber<br>Replacement                         | No                   | No                                     | Quotes - Ch. 30B                               | Request quotes June 2022; Receive by August 2022  |
| All Schools- Flooring Replacement                                  | No                   | No                                     | Quotes – Ch. 149                               | Request quote June 2022; complete July 2022 through June 2023 during school summer and breaks |
| All Schools- Interior Painting                                     | No                   | No                                     | Quotes for Labor and Labor rates for employees | Request quote June 2022; complete July 2022 through June 2023 during school summer and breaks |
| All Schools- Program Space<br>Modifications                        | No                   | No                                     | Quotes (Hybrid)                                | Request quote June 2022; complete July 2022 through June 2023 during school summer and breaks |
| Bedford High School/John Glenn<br>Middle School- Exterior Painting | No                   | No                                     | Design – Ch. 149                               | Request quotes July 2022; Award August 2022;<br>Complete work during summer 2022              |
| Lane School- Elevator Control Panel<br>Replacement                 | No                   | No                                     | Quotes – Ch. 149 Statewide<br>Contract         | Request Quotes June 2022, Award July 2022,<br>Completion summer 2022                          |
| Lane School- Cooling Equipment                                     | No                   | No                                     | Design / Bid – Ch. 149                         | Request quotes July 2022, Award July 2022,<br>Completion August 2022                          |
|  |                      |  |  |   |

#### FY23-28 Facilities Projects (School)

| Capital Project   | Total     | FY2023  | FY2024  | FY2025    | FY2026    | FY2027    | FY2028 |
|---|-----------|---------|---------|-----------|-----------|-----------|--------|
| All Schools- Equipment Replacement  | 127,746   | 29,292  | 18,171  | 19,000    | 19,570    | 20,548    | 21,165 |
| All Schools- Flooring   | 377,483   | 58,358  | 60,109  | 61,912    | 63,769    | 65,682    | 67,653 |
| All Schools- Interior Painting  | 377,483   | 58,358  | 60,109  | 61,912    | 63,769    | 65,682    | 67,653 |
| All Schools- Program Space Modifications  | 292,061   | 45,152  | 46,506  | 47,902    | 49,339    | 50,819    | 52,343 |
| All Schools- Interior Security System   | 300,000   |         | 300,000 |           |           |           |        |
| All Schools- Intrusion Detection Security System  | 188,662   |         |         |           |           | 188,662   |        |
| Bedford High School- Building Systems Recommissioning (Energy Efficiency)                                 | 199,406   |         |         |           | 199,406   |           |        |
| Bedford High School- Boiler #1, #2, #3 Replacement (FY24 Design/FY25 Construction) (Energy Net Zero)      | 4,738,000 |         | 309,000 | 4,429,000 |           |           |        |
| Bedford High School- Roof Replacement (Energy Efficiency)   | 2,575,000 |         |         |           |           | 2,575,000 |        |
| Bedford High School- Security System/Card Access System Replacement                                       | 123,364   |         |         | 123,364   |           |           |        |
| Bedford High School- Univent Replacements (Energy Efficiency)   | 1,648,000 |         |         |           |           | 1,648,000 |        |
| Bedford High School/John Glenn Middle School- Exterior Painting   | 143,916   | 143,916 |         |           |           |           |        |
| Bedford High School/Lane School- Emergency Standby Generator Expansion                                    | 29,236    |         | 29,236  |           |           |           |        |
| Davis School- Elevator Controls Replacement   | 72,000    |         |         | 72,000    |           |           |        |
| Davis School- Roof Replacement (Energy Efficiency)  | 1,648,000 |         |         |           | 1,648,000 |           |        |
| John Glenn Middle School- Boiler #1, #2, #3 Replacement (FY26 Design/FY27 Construction) (Energy Net Zero) | 4,377,500 |         |         |           | 309,000   | 4,068,500 |        |
| John Glenn Middle School- Elevator Controls Replacement   | 72,000    |         |         | 72,000    |           |           |        |
| John Glenn Middle School- Emergency Generator 200 KW - Diesel Replacement                                 | 131,509   |         |         |           |           | 131,509   |        |
| John Glenn Middle School- Roof Replacement (Energy Efficiency)  | 2,678,000 |         |         |           | 2,678,000 |           |        |
| John Glenn Middle School- Univent Replacements (Energy Efficiency)  | 1,648,000 |         |         |           |           | 1,648,000 |        |
| John Glenn Middle School/ Lane School- Fire Alarm System Replacement                                      | 235,341   |         |         | 235,341   |           |           |        |
| Lane School- Elevator Controls Replacement  | 59,946    | 59,946  |         |           |           |           |        |
| Lane School- Emergency 200 KW Generator - Diesel Replacement  | 131,509   |         |         |           | 131,509   |           |        |
| Lane School- Cooling Equipment  | 175,000   | 175,000 |         |           |           |           |        |
| Lane School- Paging System Upgrades   | 70,000    |         | 70,000  |           |           |           |        |
| Lane School- Roof Replacement Lane School (Energy Efficiency)   | 1,648,000 |         |         |           | 1,648,000 |           |        |
| Sabourin Field- Public Bathrooms  | 120,488   | 120,488 |         |           |           |           |        |

### FY2023 School Projects

| Project Description                     | Cost |         | Cost                |  | Cost |  | Cost |  | Cost |  | Project Category |
|---|------|---------|---------------------|--|------|--|------|--|------|--|------------------|
| Information Technology Plan Replacement | \$   | 536,900 | Annual              |  |      |  |      |  |      |  |                  |
| Durable Furniture/Equipment Replacement | \$   | 65,688  | Capital Maintenance |  |      |  |      |  |      |  |                  |
| School Photocopier Replacement          | \$   | 52,919  | Capital Maintenance |  |      |  |      |  |      |  |                  |
| Total Schools FY2023                    | \$   | 567,356 |                     |  |      |  |      |  |      |  |                  |

### School Annual Capital Request

- Asset-based replacement model allows the schools to maintain critical equipment in good condition as a foundation for teaching and learning
- A predictable replacement schedule enhances effective and timely implementation
- No new capital projects are proposed currently

# FY23 School Projects Estimated Project Timeline

| Project Description                        | Procurement                  | Timing  |  |  |  |
|--|------------------------------|---|--|--|--|
| Information Technology Plan<br>Replacement | Procurement (State Contract) | <ul> <li>Devices - four months from start of fiscal year</li> <li>Infrastructure - may extend to second year</li> </ul> |  |  |  |
| Durable School<br>Furniture/Equipment      | Procurement (State Contract) | Summer 2022   |  |  |  |
| School Photocopiers                        | Procurement (State Contract) | Summer 2022   |  |  |  |

### Technology Replacement

Requested funds are for the regular replacement of technology for students, teacher and school infrastructure:

- Replacement budget is based on expected lifecycles
  - Replacement cycle was extended last year
  - ✓ All devices are evaluated prior to replacement
- Inventory Summary provided as back up
- BPS Operating budget carries funds for IPad leases
- Surplus value of devices is returned to the Town

### FY23 Technology Request

#### Device Replacement

- 65 PC Desktops (5 year)
- 100 PC Laptops (4 year)
- 200 Chromebooks
- 16 Interactive Boards
- 15 Printers (B&W)

#### <u>Infrastructure Replacement</u>

- Districtwide Server Virtualization Replacement
- Completion of District Cellular Project

FY23 Technology Request Detail provided in back-up material.

### Impact of Covid-19 on Technology

- About 1,300 devices for students and staff added to inventory in FY21
  - Funded by \$122K DESE 1:1 Grant and \$150K Municipal Cares
- The inventory will not remain at this high level
  - Inventory is now about 800 devices above pre-Covid levels
  - There are fewer IPads at Davis this year
- 1:1 Chromebooks at JGMS will need to be maintained going forward
  - Accommodated within the proposed capital budget without increasing the overall request by managing life cycles and infrastructure project timing

### Durable Furniture/Equipment

Bedford Public Schools requests funds for the regular replacement of instructional furniture, athletic/health/wellness/kitchen equipment:

- Limited FFE is funded in the operating budget
- Capital maintenance funds ensure well-equipped instructional spaces
- Includes ancillary spaces (gyms, shared fields, kitchens, libraries) are also well-equipped





### FY23 FFE Request Detail

Principals and Directors, have identified their highest priority needs for furniture and equipment replacement next year.

Detailed FY23 request by school is provided as a handout and includes:

- 1. BHS teacher desks and chairs
- 2. Davis Classroom desks
- 3. JGMS science tables and choral risers
- 4. Lane kitchen hot service counter
- 5. Classroom window blinds / solar screens
- 6. Athletic Equipment

Furniture lifespan of 15-20 years; replace approximately 3% annually.

Equipment lifespan of 5-20 years; replace 15% every five years.

### FY23 Photocopier Request Detail

- Half of the inventory every two years for all four schools
- Photocopier inventory provided

| School         | FY23 |
|----------------|------|
| BHS            | 3    |
| Davis          | 2    |
| JGMS           | 2    |
| Lane           | 2    |
| Central Office | 0    |
| Total          | 9    |



### School FY23-28 Capital Plan

| Project  | FY23    | FY24    | FY25    | FY26    | FY27    | FY28    |
|--|---------|---------|---------|---------|---------|---------|
| All Schools- Durable Furniture and Equipment Replacement | 65,688  | 50,088  | 72,554  | 51,591  | 53,138  | 54,733  |
| All Schools- Info Tech Plan Replacement                  | 536,900 | 544,800 | 551,900 | 574,150 | 577,150 | 551,800 |
| All Schools- Photocopier Replacements                    | 52,919  |         | 54,507  | 56,142  |         | 57,826  |

### QUESTIONS?